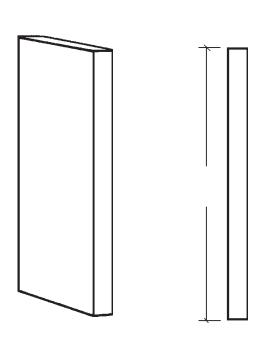


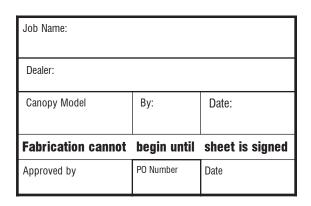


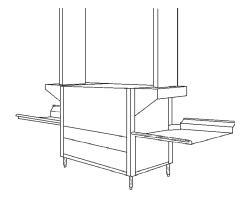


## **Dual S/S Ducts**

## for Conveyor Type Dishwashers







## Specifications

· · · · · · · · · · · · · · · · · · ·
Sturdi-Bilt Dual S/S Duct Constructed of all 18 gauge 300 Series 18/8 Nickel Chrome Stainless
Steel. Ducts are 3¾" x 15¾" to fit standard conveyor oven end hoods. Seamlessly welded Construction
Front and Ends polished. NSF Listed. Built to International Mechanical Code Type II Duct Construc-
tion. Complete with Hanging Instructions. Requires Dishwasher End Vents.
16 Gauge Stainless Steel
I ite Gauge Stainless Steel Construction